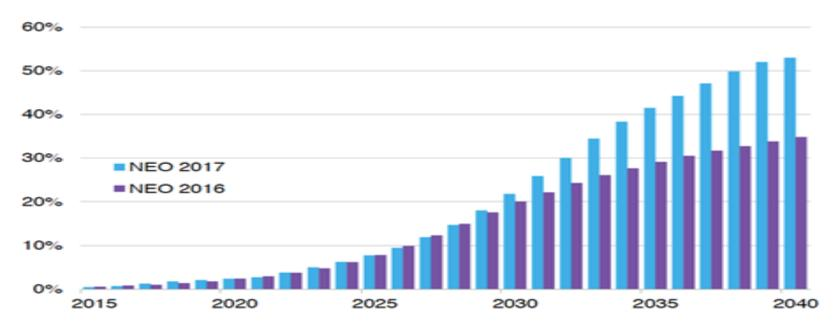




THE MARKET- The Rise of Electric Cars

Figure 7: EVs a percentage of total vehicle sales



Source: Bloomberg New Energy Finance



EV FLEET OPTIMIZATION - SHIFTING FROM GASOLINE TO EV

Companies shifting Fleets to EV in order to Meet the conditions of reduction the Co2

Global CO2 emissions need to be cut by 45% by 2030



Cost Reduction for the fleet by using EV

EV100 companies which commit to shift fleets to EV



THE NEED Optimizing Charging Station Planning for EV Drivers and EV Fleets



Where can I find charging stations?

Planning the drive is complicated

Is the charging station available?

What is my range?

what do I do while my car is charging?



MAKE MY DAY SOLUTION





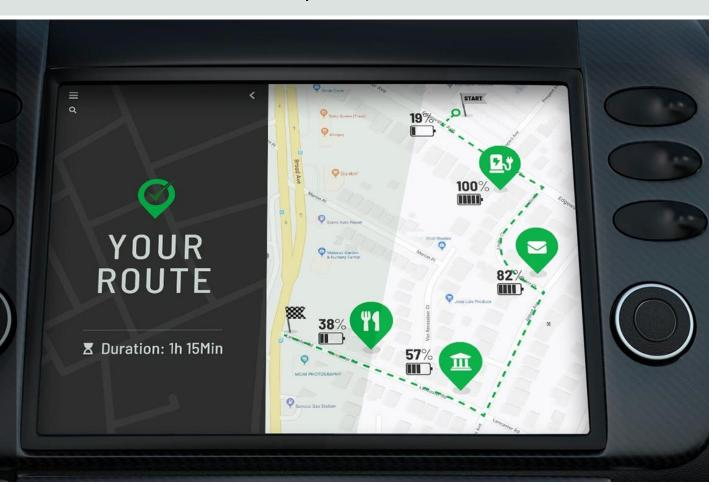
HOW DOES IT WORK? Receive the Optimal Route



Receive the optimal route on your own navigation system which you already use.

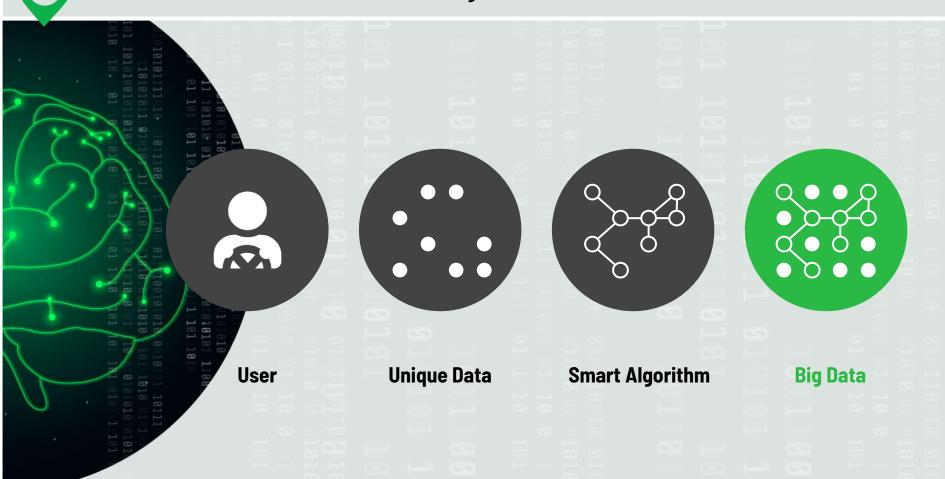








Data + Algorithm = Al





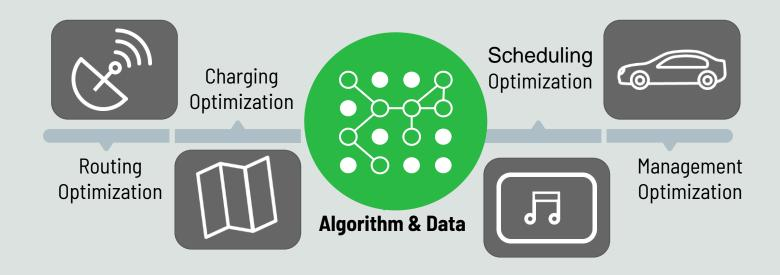
THE Solution - Fleet Electrifying calculator tool

Ø	FI	eet Electrifying Calculator	
Number Of Vehicles Number Of EV Vehicles Number Of EV Vehicles To Be Added	0	Average Distance Per Day Type Of Vehicle Needed Number Of Hours Vehicles Are Deployed	
Location deshier Me Price Per Gallon / Liter Price Per KWh	\$	Number Of Charging Stations Location Of Internal Charging Stations Offer Me Charging Stations Plan	
			Advanced Get Results

Results: Results 1 ×				
Car Type	Number Of Vehicles	Charging Time	Price Saved	CO2 Emission
BMW i3	5	4	9\$	822590 kg
BMW i3	10	8	18 \$	1645180 kg
BMW i3	15	12	27 \$	2467770 kg
Audi Audi e-tron (2018)	5	13	7.7 \$	285323 kg
Audi Audi e-tron (2018)	10	26	15.4 \$	570646 kg
Audi Audi e-tron (2018)	15	39	23.1\$	855969 kg
Bolloré Bluecar	5	6	9.3 \$	443337 kg
Bolloré Bluecar	10	12	18.6 \$	886674 kg
Bolloré Bluecar	15	18	27.9 \$	1330011 kg
BMW Brilliance Zinoro 1E	5	13	9.9 \$	99274 kg
BMW Brilliance Zinoro 1E	10	26	19.8 \$	198548 kg
BMW Brilliance Zinoro 1E	15	39	29.7 \$	297822 kg
BYD e6	5	15	5.3 \$	574028 kg



EV FLEET OPTIMIZATION





BATTERY STATUS OF ALL THE VEHICLES IN REAL TIME



USERS

▼ Users List

	ID	User Name	Name	Address	Car Type	SOB	Lat	Lng	Credentials
1	1	admin	admin		Volkswagen e-Golf	76%	-19.991236	-44.022579	admin
2	2	FABIO	FABIO		Skoda CITIGOe IV	66%	-22.935022	-43.361725	user
3	3	FERNANDO	FERNANDO		Micro Mobility Systems Microlino	11%	-22.92515	-43.374237	user
4	4	DIOGO	DIOGO		Mahindra e2o plus	35%	-12.878436	-38.305668	user
5	5	CAROLINE	CAROLINE MC		Stevens ZeCar	93%	-22.772598	-45.193836	user
6	6	RENNER	RENNER		Honda Clarity Electric	40%	-22.72122	-47.361866	user
7	7	MARCELO	MARCELO ARAUJ		ElectraMeccanica Solo	68%	-19.949686	-43.92395	user
8	8	FABIANA	FABIANA PADII		Tesla Model X	93%	-8.055832	-34.905003	user
9	9	IDENIO	IDENIO RODR		NIO ES8	13%	-19.991236	-44.022579	user
10	10	DJALMA	DJALMA		Girfalco Azkarra	32%	-22.875799	-43.266071	user
11	11	RICARDO	RICARDO.		Rayttle E28	22%	-19.878529	-44.000473	user
12	12	Nuno	Nuno		Motores Limpios Zacua	98%	-23.195457	-45.87558	user
13	13	LUIS	LUIS		Bolloré Bluecar	93%	-23.524836	-47.453228	user
14	14	NICIA	NICIA		Honda Fit EV	20%	-23.703032	-46.541733	user
15	15	ALMIR	ALMIR		Peugeot i0n	28%	-20.193371	-40.225395	user
16	16	Vicente	Vicente		Chery QQ3 EV	24%	-19.991236	-44.022579	admin
17	17	<u>Isabele</u>	Isabele		Tesla Model 3	96%	-19.991236	-44.022579	admin

Export users



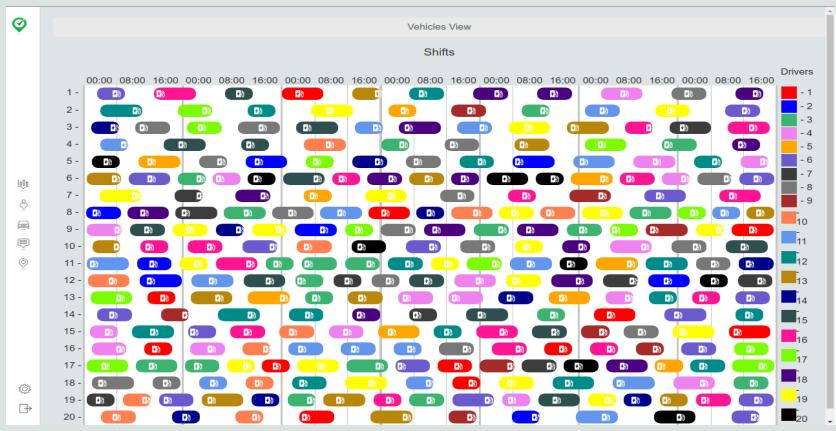
► Add a new user





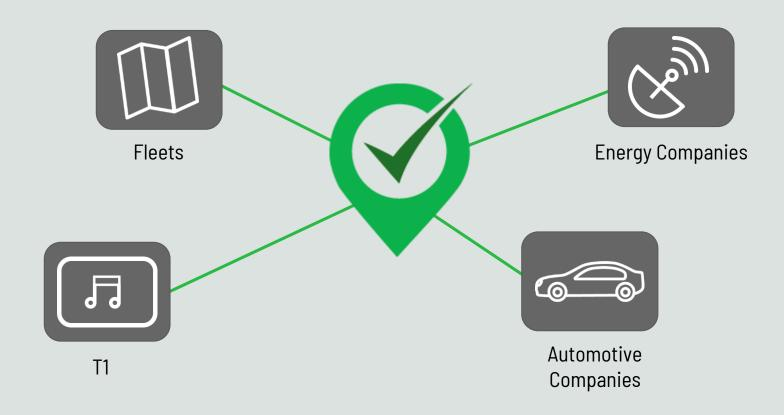
FLEET SOLUTION - DIVIDING THE LOAD AND BALANCING







License-Based Business Model



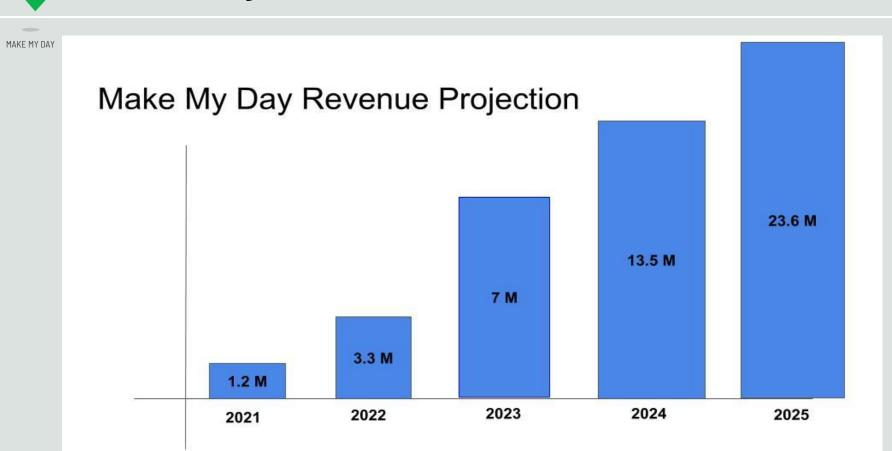




\$250,000 **7.5**_M 28_M 10.4_M POIs Hotels Main Geographical Areas Revenues projects Restaurants



Revenue Projections



MAKE MY DAY & ENEL X





MAKE MY DAY & CENTRICA





MAKE MY DAY & LafargeHolcim

RESULTS.
QUALITATIVE FEEDBACK.

81% of test users urge for an optimization application

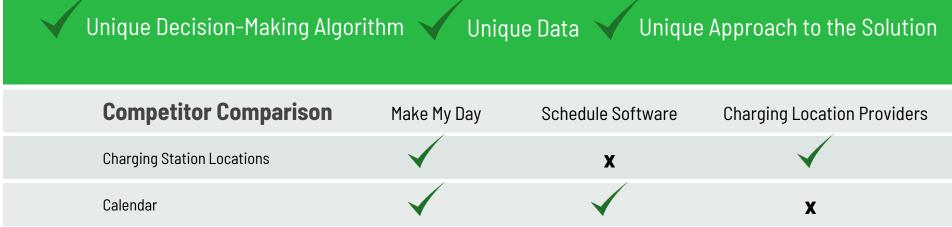
90% of test users have been satisfied with MMD's app

LafargeHolcim

90% are satisfied with MMD's quality and speed of adjustments



OUR COMPETITIVE ADVANTAGE



Calendar	\checkmark	\checkmark	X	
Drive Planning	\checkmark	X	X	
Full Day Planning	\checkmark	√ -	X	
Pre-Booking Charges	\checkmark	X	√ -	
Driving Optimization	\checkmark	x	x	



THE FOUNDERS

MAKE MY DAY

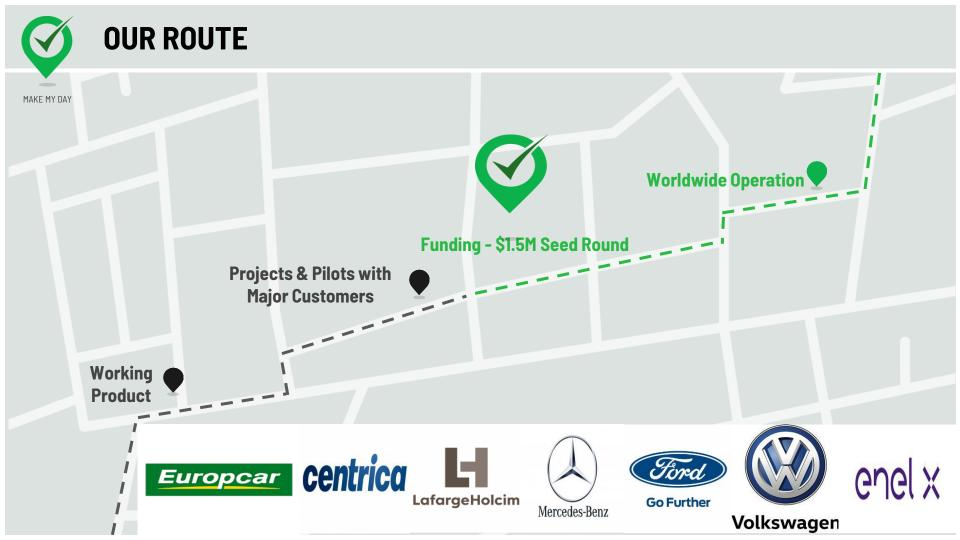



Cnaan Aviv CTO Co-Founder 25 years of R&D experience



Nisan Katz CEO Co-Founder 17 years CEO experience









LET US MAKE YOUR DAY

- makemydayapp.com
- +972 54 472 4606
- nisan@makemydayapp.com cnaan@makemydayapp.com